Hi-PoE Midspan User's Manual

Important Safeguards and Warnings

Please read the following safeguards and warnings carefully before using the product in order to avoid damages and losses.

Note

- Do not expose the device to lampblack, steam or dust. Otherwise it may cause fire or electric shock.
- Do not install the device at position exposed to sunlight or in high temperature. Temperature rise in device may cause fire.
- Do not expose the device to humid environment. Otherwise it may cause fire.
- The device must be installed on solid and flat surface in order to guarantee safety under load and earthquake. Otherwise, it may cause device to fall off or turnover.
- Do not place the device on carpet or quilt.
- Do not block air vent of the device or ventilation around the device. Otherwise, temperature in device will rise and may cause fire.
- Do not place any object on the device.
- Do not disassemble the device without professional instruction.

Warning:

- Please use battery properly to avoid fire, explosion and other dangers.
- Please replace used battery with battery of the same type.
- Do not use power line other than the one specified. Please use it properly. Otherwise, it may cause fire or electric shock.

Special Announcement

- This manual is for reference only.
- All the designs and software here are subject to change without prior written notice.
- All trademarks and registered trademarks are the properties of their respective owners.
- If there is any uncertainty or controversy, please refer to the final explanation of us.
- Please visit our website for more information.

Table of Contents

1	Pro	oduct Overview	- 1 -
	1.1	Features	- 1 -
	1.2	Typical Application	- 1 -
2	De	vice Structure	- 2 -
	2.1	Appearance Port	- 2 -
	Fro	ont panel	- 2 -
	Rea	ar panel	- 2 -
3	Ins	tallation Guide	- 3 -
4	Аp	pendix 1 Technical Specification	- 4 -

1 Product Overview

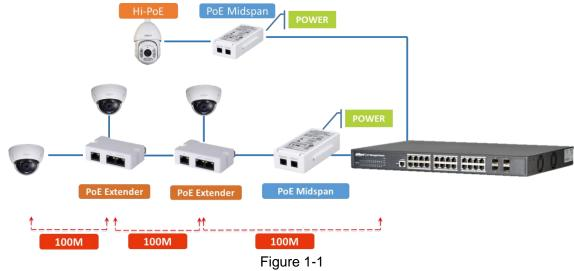
Hi-PoE Midspan is mainly used to provide PoE transmission for IPC. Meanwhile, it is equipped with PoE extender with multilevel cascade, providing long-distance PoE transmission for IP Camera.

1.1 Features

- Support Hi-PoE 60W PTZ camera PoE transmission.
- Port: 1*RJ45 10/100/1000M non-PoE port, 1*RJ45 10/100/1000M PoE port.
- Indicator status: power (normal power on), PoE (Ethernet power supply).
- Operating temperature: -30 °C ~65 °C.
- Installation mode: wall mount.

1.2 Typical Application

See Figure 1-1 for mode details about typical networking scene.



2 Device Structure

2.1 Appearance Port

Front panel

The front panel is shown in Figure 2-1.

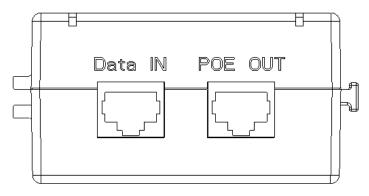


Figure 2-1

Refer to Table 2-1 and Table 2-2 for more details.

Indicator	Note	Color	Device Status	
PWR	Power status indicator	Green	Normal power connection	
PoE	PoE power output indicator	Green	Normal power supply transmission	

Table 2-1

Port Name	Note	
DATA	1*10/100/1000M RJ45 port, used to connect to uplink device, it only	
	transmits Ethernet data for non-PoE port.	
PoE	1*10/100/1000M RJ45 port, used to connect to IP Camera or PoE extender, PoE power supply.	
·		

Table 2-2

Rear panel

The rear panel is shown in Figure 2-2.

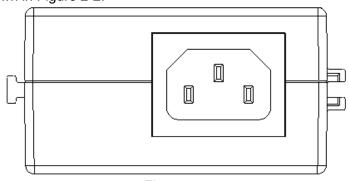


Figure 2-2

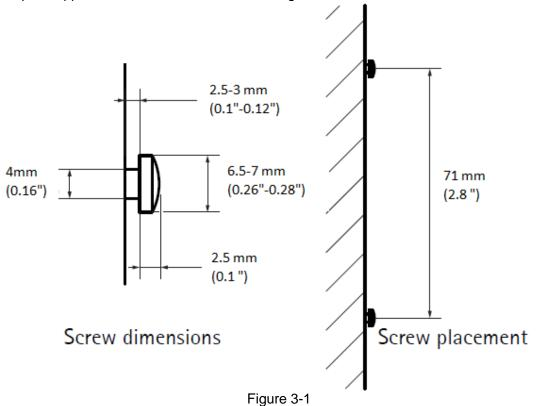
Refer to Table 2-3 for more details.

Port Name	Note	
Power Port	Three-core power cable port, support AC 100~240 V,	50/60HZ input

Table 2-3

3 Installation Guide

Hi-PoE Midspan supports wall mount. Please refer to Figure 3-1 for more details.



- 3 -

4 Appendix 1 Technical Specification

Appoilaix	i roommoar opcomoanom	
Technical	PFT1200	
Parameter		
Port	1*10/100/1000 Base-T	
Polit	1*10/100/1000 Base-T POE power supply	
PoE Power Supply	Support Hi-PoE 60W	
Lightning	Level 3	
Protection Level		
Indicator	Power indicator, PoE status indicator	
Dawar	AC 100~240 V, 50/60HZ input	
Power	DC53V 1.2A output	
Power	Unit davige CEM	
Consumption	Unit device 65W	
Operating Humidity	10%~90%	
High & Low	- 30℃~65℃	
Temperature	- 30 0 03 0	
Weight	390g	
Dimension	150mm*70mm*39mm	

Table 4-1

Please refer to Figure 4-1 for the device dimension.

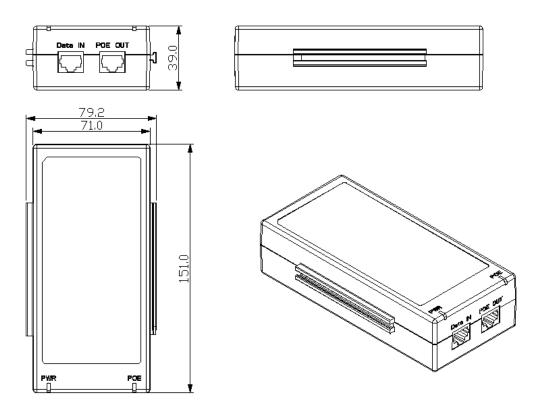


Figure 4-2

Note

- This user's manual is for reference only.
- Slight difference may be found in user interface.
- All the designs and software here are subject to change without prior written notice.
- All trademarks and registered trademarks are the properties of their respective owners.
- If there is any uncertainty or controversy, please refer to the final explanation of us.
- Please visit our website for more information.